

Assembly Instruction

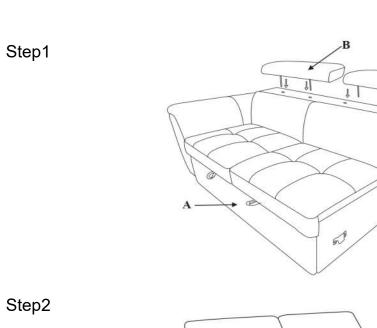
ITEM NO.: 8567GY-2L (1/2)Left Side 2-Seater with Pull-out Bed and Adjustable Headrests

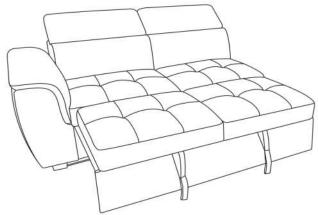


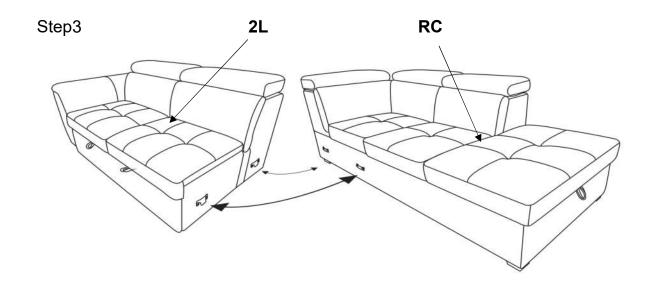
NOTE: Do not use power tools for assembly. The use of power tools increases the risk of over-tightening, which can result in wood splitting or cracking.

COMPONENT LIST

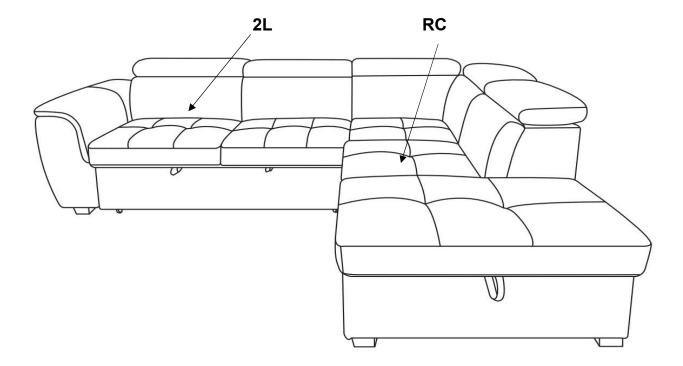
NO	DRAWING	QTY	DESCRIPTION
А	e de	1	SEAT
В		2	HEAD REST







PAGE 2 OF 3



Care Instruction for Breathable Faux Leather Furniture. In order to maintain the original appearance of your Breathable Faux Leather furniture, please follow below simple care procedures:

- Avoid exposing furniture directly to sunlight or heating and air conditioning outlets. Sunlight and/or exposure to heating and air conditioning outlets will fade/damage Breathable Faux Leather furniture.
- Do not place your upholstered furniture too close to windows, radiators, or vents and be sure to use window, radiators, or vents.
- Vacuum or wipe with a soft brush to remove dust.
- Hardware may loosen over time. Periodically check to make sure all connection are tight, Re-tighten if necessary



For items used on wooden floor, hard surfaces or carpets, it is recommended to install protected pads under all legs supports to avoid/prevent from damages/ scratches discoloration.