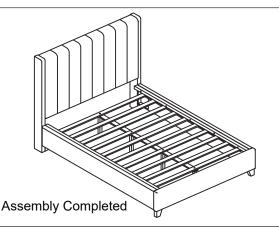


ASSEMBLY INSTRUCTION

ITEM NO: 1570GYK -3CK

 ${\tt CK\ FOOTBOARD\ /\ CK\ SIDE\ RAILS\ /\ BUN\ FOOTS\ /\ SUPPORT\ LEGS\ /\ SIDE\ SUPPORTS\ /\ CENTER\ SUPPORTS\ /\ SLATS\ }$

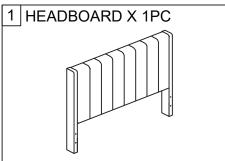


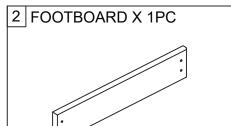
Thank you for purchasing this product. Please take time to read and follow the instructions below. Check that you have all parts and hardware before assembly. Parts apparently missing are often found in the packing materials. If you do not have all the parts listed, have your dealer contact us and they will be sent to you immediately.

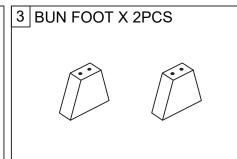


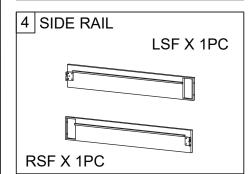
It is recommended to install protective pads under all legs and supports to avoid damage or scratches when placing furniture on a wood floor or otherhard surface, and to limit indentation and prevent discoloration if placing on carpet

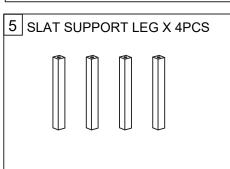
PART LIST

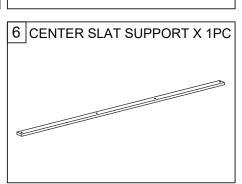


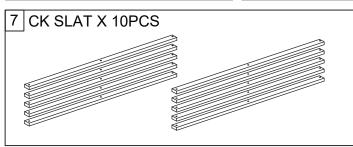


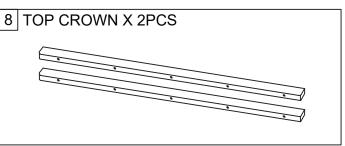








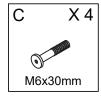




HARDWARE SET















*** Above hardware are packed in 1570GYK- 3CK

MADE IN MALAYSIA PAGE 1 OF 2

