

ASSEMBLY INSTRUCTION

ITEM NO: 9277VR-CR CORNER SEAT

LEGS AND HARDWARE ARE STORED IN THE BOTTOM OF THE SEAT, PLEASE TAKE OUT FOR ASSEMBLY.

NO.	PARTS LIST	QTY	DESCRIPTION
А		1	CORNER SEAT

NO.	HARDWARE LIST	QTY	DESCRIPTION
В	80*80*50mm	4	WOODEN LEGS
С	(A)	4	BOLT
D	M5*100*38mm	1	ALLEN KEY

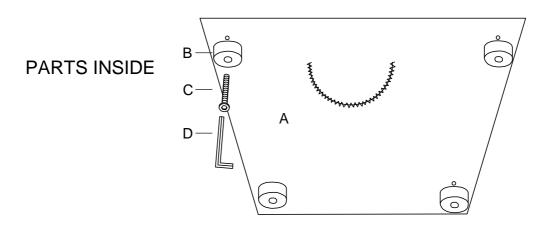
MADE IN VIETNAM Page: 1/2

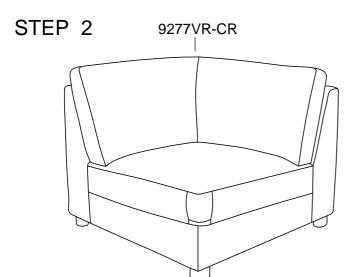


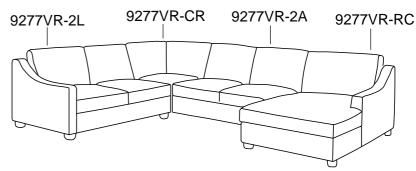
AASSEMBLY INSTRUCTION

ITEM NO: 9277VR-CR CORNER SEAT

STEP 1







CARE INSTRUCTION FOR FABRIC FURNITURE

In order to maintain the original appearance of your fabric funiture, please follow below simple care procedures.

°Avoid exposing furniture directly to sunlight or heating and air conditioning outlets. Exposure to sunlight or heating and air conditioning outlets will fade/damage fabric.

°Wipe gently with a damp soft cloth to remove dust, dirt and any grime build up.

MADE IN VIETNAM Page: 2/2