

ASSEMBLY INSTRUCTION

ITEM NO: 9577GY/BU/DG-3 DOUBLE RECLINING SOFA

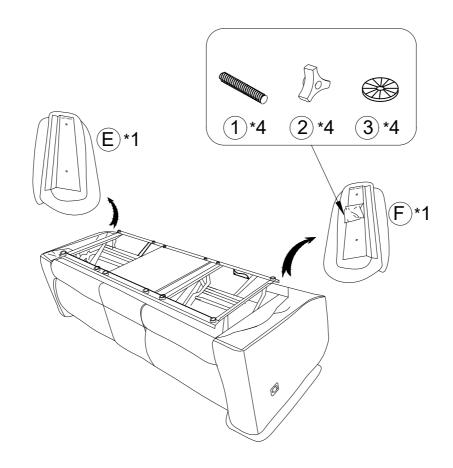


NOTE: Do not use power tools for assembly. The use of power tools increases the risk of over-tightening, which can result in wood splitting or cracking.

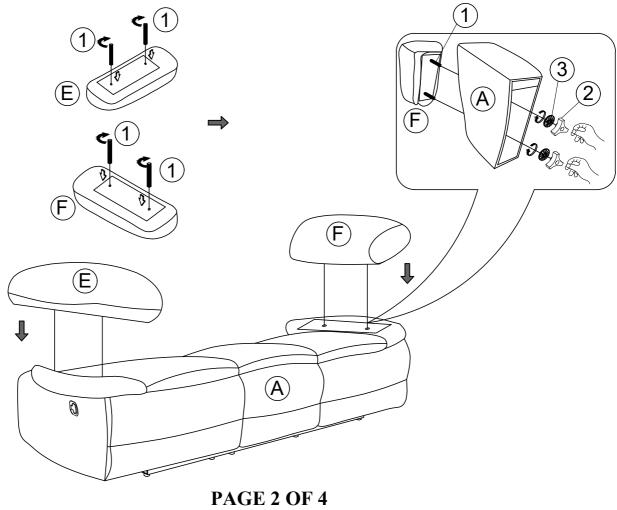
TOOLS REQUIRED : NO TOOLS REQUIRED				
NO.	DRAWING	QTY	DESCRIPTION	
A		1	SEAT	
В		1	LSF BACK	
С		1	CENTER BACK	
D		1	RSF BACK	
Е		1	LSF ARM PAD	
F		1	RSF ARM PAD	

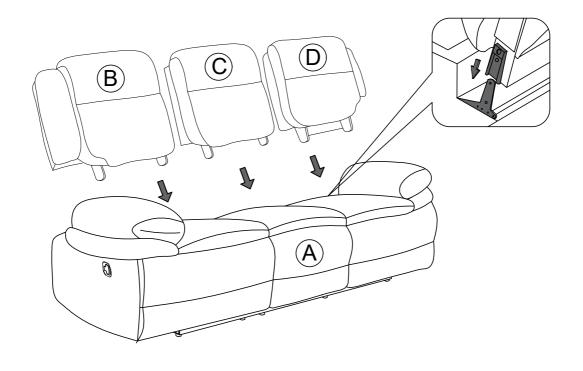
	HARDWARE LIST		
NO.	DRAWING	QTY	DESCRIPTION
1		4	THREADED BOLT(2.7inch)
2		4	PLASTIC NUT
3		4	WASHERS

STEP 1

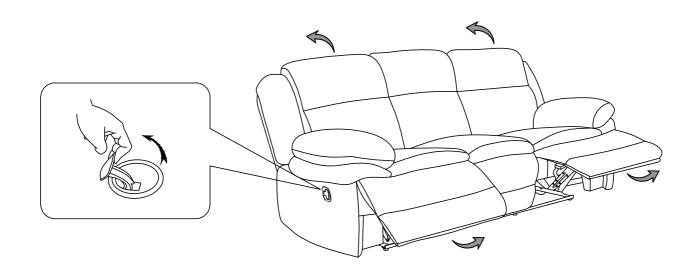


STEP 2

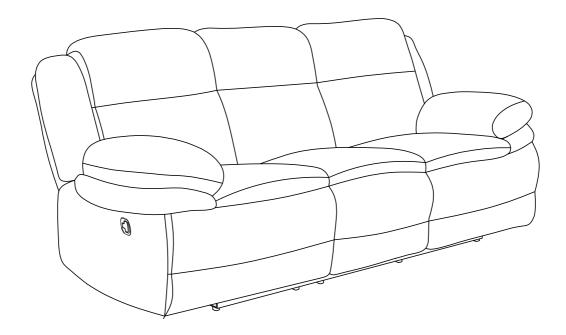




STEP 4



PAGE 3 OF 4



Care Instruction for Corduroy Furniture.

In order to maintain the original appearance of your Corduroy furniture, please follow below simple care procedures:

- Avoid exposing furniture directly to sunlight or heating and air conditioning outlets. Sunlight and/or exposure to heating and air conditioning outlets will fade/damage Corduroy.
- Do not place your Corduroy furniture too close to windows, radiators, or vents.
- Vacuum or wipe with a soft brush to remove dust.
- Hardware may loosen over time. Periodically check to make sure all connection are tight, Re-tighten if necessary.



For items use on wooden floor, hard surfaces or carpets, it is recommended to install protective pads

under all legs and supports to avoid/prevent from damages/scratches and discoloration.