H O M HUTO A N C E

Assembly Instruction DOUBLE GLIDER RECLINING LOVESEAT WITH

CONSOLE, RECEPTACLES AND USB PORT ITEM NO.: 9405BR-2



The parts stored in the bottom of the love seat, please take out for assembly

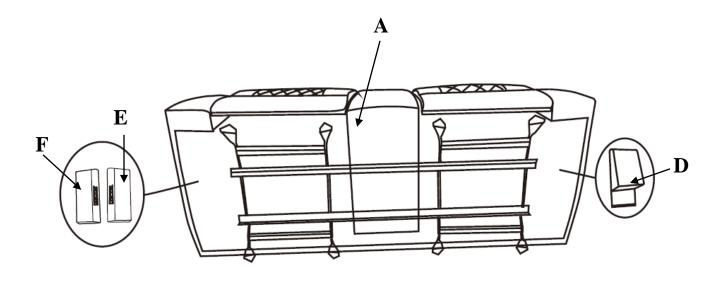
NOTE: Do not use power tools for assembly. Power tools increase the risk of over tightening which leads to splitting or cracking the wood.

COMPONENT LIST

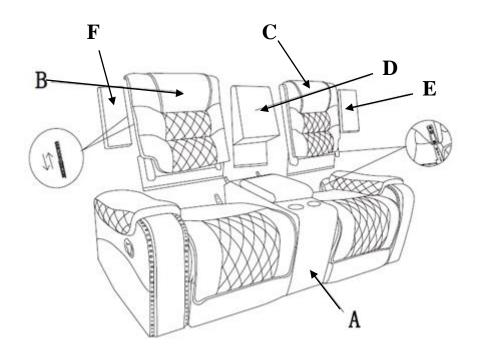
NO.	DRAWING	QTY	DESCRIPTION
А		1	SEAT
В		1	LEFT BACK REST
С		1	RIGHT BACK REST
D		1	CONSOLE BACKREST
E		1	RIGHT EAR
F		1	LEFT EAR

PAGE 1 OF 4

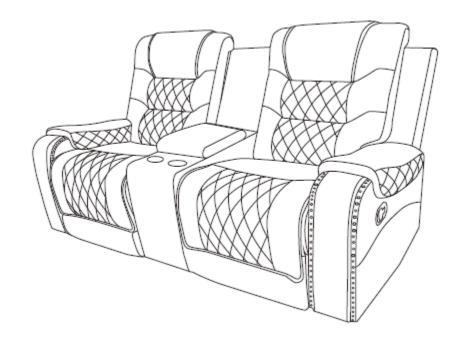
STEP# 1



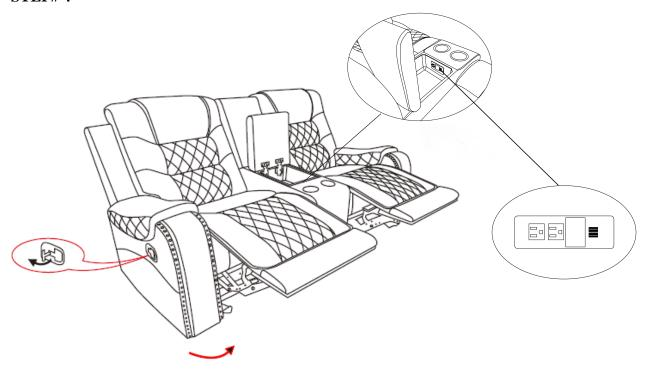
STEP# 2



PAGE 2 OF 4



STEP# 4



PAGE 3 OF 4

Care Instruction for Polished Microfiber Furniture.

In order to maintain the original appearance of your polished microfiber furniture, please follow below simple care procedures:

- Avoid exposing furniture directly to sunlight or heating and air conditioning outlets. Sunlight and/or exposure to heating and air conditioning outlets will fade/damage polished microfiber.
- Vacuum or wipe with a soft cloth to remove dust.



For items use on wooden floor, hard surfaces or carpets, it is recommended to Install protective pads under all legs and supports to avoid/prevent from damages/scratches and discoloration.

PAGE 4 OF 4