

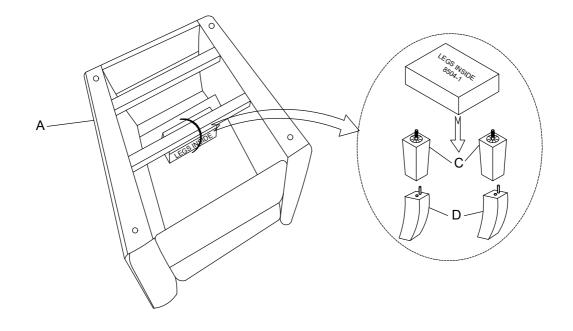
## **Assembly Instructions**

ITEM NO: 8504CC-1 PUSH BACK RECLINING CHAIR

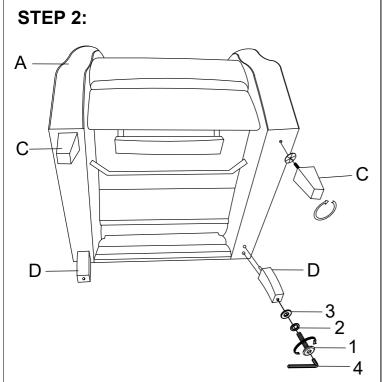
Note: legs and hardware are packed and stored in the bottom of the seat, please take out for assembly.

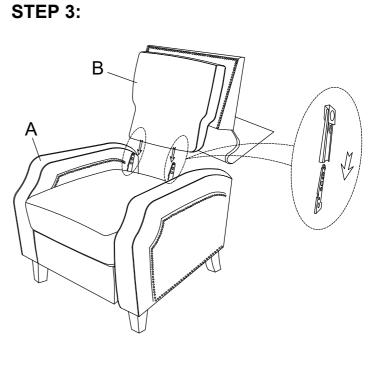
PART	DRAWING	DESCRIPTION	QTY	PART	DRAWING	DESCRIPTION	QTY
А		SEAT	1 PC	1		BOLT (Ø5/16" *3")	2 PCS
В		BACK	1 PC	2	<b>O</b>	SPRING WASHER (Ø5/16")	2 PCS
С		FRONT LEG	2 PCS	3	0	FLAT WASHER (Ø5/16")	2 PCS
D		REAR LEG	2 PCS	4		ALLEN KEY (M4)	1 PC

## STEP 1:

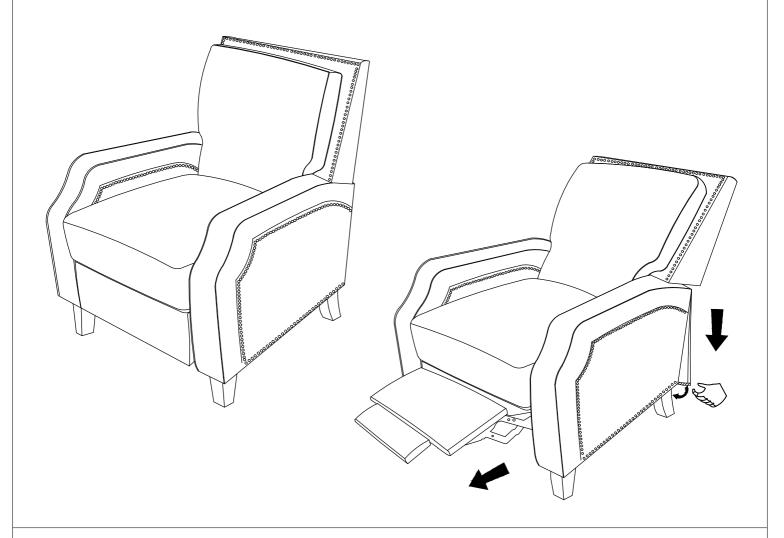


MADE IN VIETNAM Page: 1/2





**STEP 4: COMPLETED** 



## CARE INSTRUCTION FOR FABRIC FURNITURE

In order to maintain the original appearance of your funiture, please follow below care procedures.

°Avoid exposing furniture directly to sunlight or heating and air conditioning outlets. Sunlight and / or exposure to heating and air conditioning outlets will fade/damage fabric. Do not place your upholstered furniture too close to windows, radiators, revents and be sure to use window treatments to block the sun's rays.

°Wipe with a soft brush to remove dust.

MADE IN VIETNAM Page: 2/2