

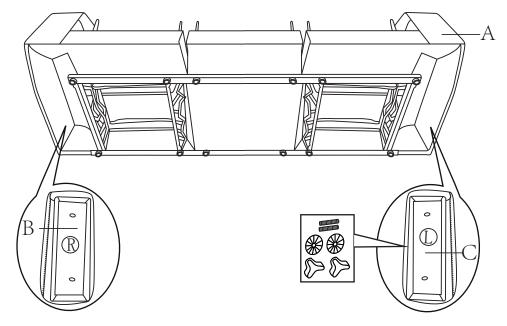
Assembly Instruction

ITEM NO.: 9388GRY-3 DOUBLE RECLINING SOFA WITH DROP-DOWN CUP HOLDERS, RECEPTACLES AND USB PORTS

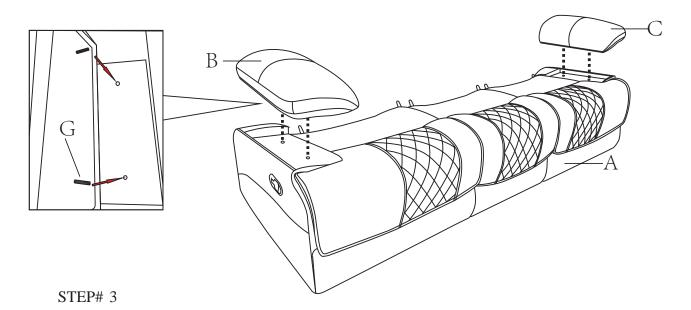
NOTE: Do not use power tools for assembly. Power tools increase the risk of over tightening which leads to splitting or cracking the wood.

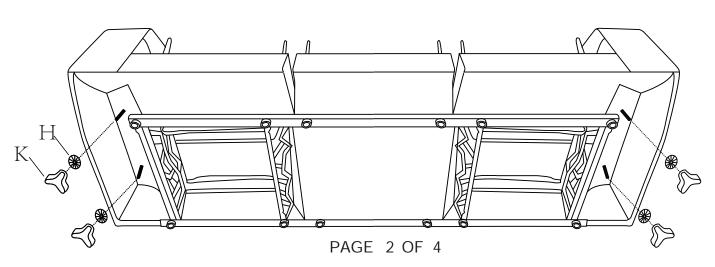
COMPONENT LIST (SOFA)

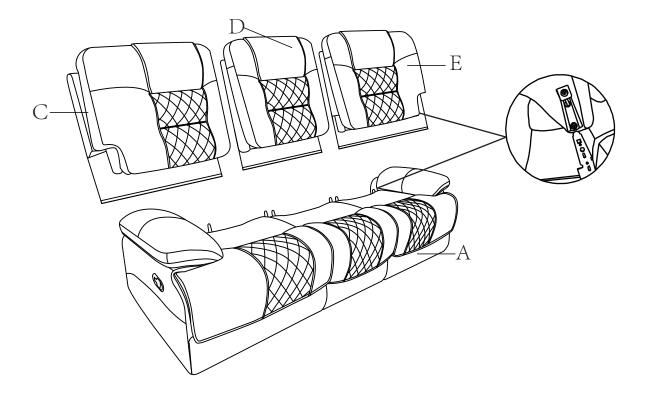
NO.	DRAWING	QTY	DESCRIPTION
А		1	SEAT
В	0 0 0	1	LSF ARM
С	0 0	1	RSF ARM
D		1	LSF BACK REST
E		1	MIDDLE BACK RES T
F		1	RSF BACK REST
G		4	THREADED BOLT M6*6CM
Н		4	WASHER
К		4	STAR KNOB



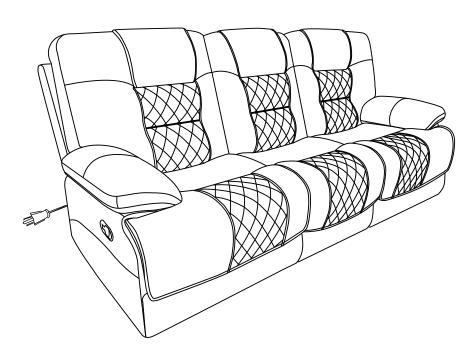
STEP# 2



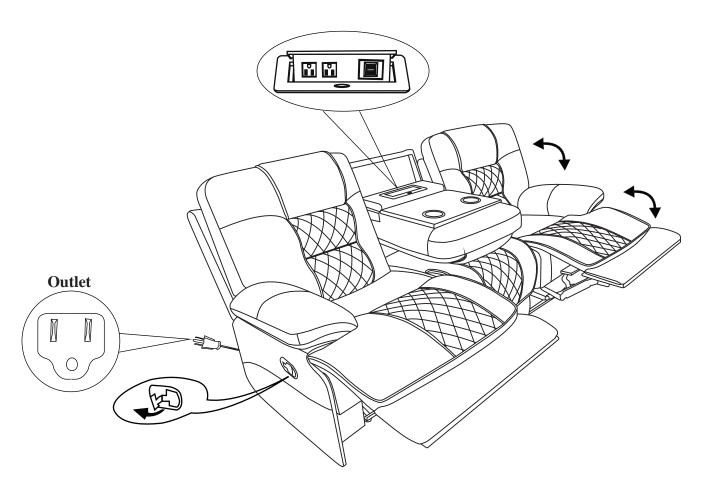




STEP#5



PAGE 3 OF 4



Care Instruction for Leather air Furniture.

In order to maintain the original appearance of your leather air furniture, please follow below simple care procedures:

- Avoid exposing furniture directly to sunlight or heating and air conditioning outlets.
 Sunlight and/or exposure to heating and air conditioning outlets will fade/damage leather air furniture.
- Do not place your upholstered furniture too close to windows, radiators, or vents and be sure to use window, radiators, or vents.
- Vacuum or wipe with a soft brush to remove dust.

For items used on wooden floor, hard surfaces or carpets, it is recommended to install protective pads.

under all legs supports to avoid/prevent from damages/ scratches discoloration.